

Tommaslide 300 is a modern, top hung sliding door system that can be operated with an effortless touch, producing a consistent smooth operation throughout the product lifetime for panels weighing up to 300kg.

The Tommaslide 300 can be Soffit fixed to your door frame or Face fixed to the side of your wall. All Tommaslide rollers are tested to 100,000 cycles and come with a 10 year warranty.

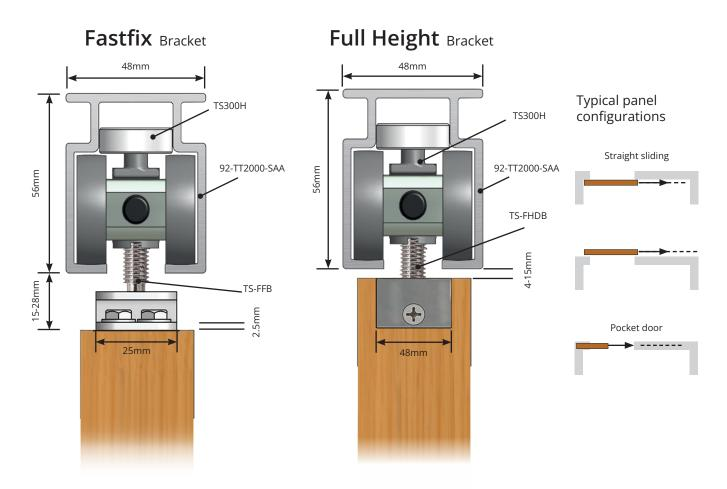
- Maximum door panel weight: 300kg
- Minimum door thickness: 30mm

Tommaslide 300

Straight sliding door system



Door bracket choices





Fastfix Kit components - Code: TS300FFD

High impact door stop



Code: TS300DS

4 Wheeled door hanger



Code: TS300H

FastFix bracket



Code: TS-FFB



Screws are included in kit - TS-FFB-SC | Spanner is also included - TS-SPAN-PRES

Full Height Kit components - Code: TS300FHD

High impact door stop



Code: TS300DS

4 Wheeled door hanger

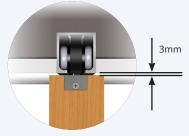
x 2

Code: TS300H





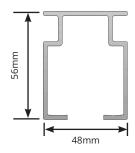
Code: TS-FHDB



Screws are included in kit - TS-FFB-SC | Spanner is also included - TS-SPAN-PRES

Top track Satin Aluminium

Length	Code
2 Metre	92-TT2000-SAA
3 Metre	92-TT3000-SAA
4 Metre	92-TT4000-SAA
6 Metre	92-TT6000-SAA









Face fixing bracket Single and Double (optional extra)

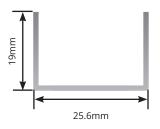
Single track fixing: TS200SB

Double track fixing: TSFFB



Bottom track Satin Aluminium

Length	Code
2 Metre	10-60-BT2000-CA
3 Metre	10-60-BT3000-CA
4 Metre	10-60-BT4000-CA
6 Metre	10-60-BT6000-CA





Tommaslide 300 specification

Bottom guides

Single bearing guide



Code: TS-SBG

Single guide



Code: TS-NG

Floor guide



Code: TS-FG To suit doors between 30 & 60mm

Bottom guide options

